## Section 08 STEERING/FRONT SUSPENSION

Subsection 01 (STEERING SYSTEM)

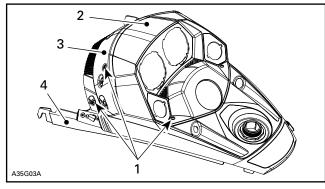
Reinstall terminals and replug connectors. Test grips to ensure they heat properly.

## Steering Column

Remove windshield.

Remove steering padding no. 23.

Remove screws retaining indicator support and indicator support door.

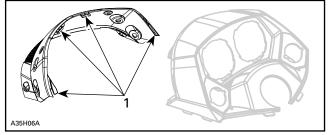


Remove screws 1

- Indicator support 2. 3.
- Indicator support door

4. Center console

Remove indicator support door.




INDICATOR SUPPORT DOOR 1. Locking tab

Slightly lift console to gain access to electrical connector housings.

Unplug the 2 large connector housings.

**NOTE:** Only one connector for Summit models.




TYPICAL

1. Unplug

## Mach Z

Cut locking tie holding temperature gauge electrical box to harness.

Unplug temperature gauge connector.



TEMPERATURE GAUGE 1. Cut 2. Unplug

Unplug fuel gauge connector.